





Woodharbor is committed to crafting beautiful, functional, and enduring cabinetry for your home. This portfolio is just a small sampling of wonderfully appealing thoughtful designs created with Woodharbor Custom Framed and Frameless Cabinetry to give you and your designer ideas and inspiration for your project.



Bring your home f. f. to life.



Barstow door, S-edge, Manor Flat and Slab Drawers, Paintable, Custom Finish (Frameless)

Desian By: Reed Desian to Build



Perimeter Cabinetry: Oxboro door, A-edge shape, Manor Flat drawer, Maple, White Dove (Frameless)
Island: Oxboro door, A-edge shape, Manor Flat drawer, Knotty Alder, Weathered Silverwood (Flush Inset)

Design by: Vine Street Design Photography by: Kaskel Photo

-3-



-5-

Perimeter Cabinetry: Oxboro door, A-edge shape, Manor Flat front, Maple, White Dove Island: Oxboro door, A-edge shape, Manor Flat drawer, Knotty Alder, Weathered Silverwood



Seabrook door, Double Hip profile, A-edge shape, Knotty Alder, Weathered Silverwood (Frameless)



Seabrook door, Double Hip profile, A-edge, Manor Flat Drawer, Knotty Alder, Weathered Silverwood (Frameless)

-6-




Madison door, Standard Hip profile, A-edge shape, Manor Flat drawer, Coastal White (Flush Inset)

Design by: Jill Jordan

-8-



Madison door, Standard Hip profile, A-edge shape, Manor Flat drawer front, Coastal White





Integrated Appliance Panels



Chateaux door, A-edge shape, Classic drawer, Cherry, Espresso (Flush Inset)

-9-



Portsmouth door, D-edge shape, Manor Raised drawer, Knotty Alder, Sawyer Smoke Stack (Frameless)

Design by: Carlie Korinek CKD, CK Cabinetry and Design Photography by: Jeffrey Volker JLV Enterprises



Portsmouth door, D-edge shape, Manor Raised drawer, Knotty Alder, Sawyer Smoke Stack







Portsmouth door, D-edge shape, Manor Raised drawer, Knotty Alder, Sawyer Smoke Stack Island: Portsmouth door, D-edge shape, Manor Raised Drawer, Maple, Heritage White

-13--14-




West End Elite door, Unique edge shape, Slab drawer, Reconstituted Zebrawood, Natural (Frameless)

Design by: Steve Campbell, Trillium Cabinet Company



West End Elite door, Unique edge shape, Slab drawer, Reconstituted Zebrawood, Natural



West End Elite door, Unique edge shape, Slab drawer, Reconstituted Zebrawood, Natural


-17-



Cameron door, A-edge shape, Slab drawer, Quarter Sawn White Oak, Espresso (Full Overlay)

Design By: Michael McIntyre, McIntyre Millwork & Hardwood

-19-



Cameron door, A-edge shape, Slab drawer, Quarter Sawn White Oak, Espresso



Cameron door, A-edge shape, Slab drawer, Quarter Sawn White Oak, Espresso

-21-



Seabrook door, S-edge shape, Manor Flat drawer, Knotty Alder, Rustic Timber (Frameless)

Design by: Carlie Korinek CKD, CK Cabinetry and Design Photography by: Jeffrey Volker JLV Enterprises

-23-



Seabrook door, S-edge shape, Manor Flat drawer, Knotty Alder, Rustic Timber







-25-



Madison door, A-edge shape, Slab drawer, Maple, Honey (Full Overlay)

-27-



Madison door, A-edge shape, Slab drawer, Maple, Honey







Madison door, A-edge shape, Slab drawer, Maple, Honey

-29--30-




Somerlake door, Standard Hip profile, A-edge shape, Manor Flat drawer, Cherry, Walnut/Black Glaze (Full Overlay)

Design by: Mike May, Woodharbor Design Showroom



Cameron, A-edge shape, Slab drawer, Cherry, Walnut




Cameron door, A-edge shape, Slab drawer, Cherry, Espresso



Cameron door, A-edge shape, Slab drawer, Cherry, Espresso



Georgetown door, Unique edge shape, Manor Flat drawer, Coastal White



Reconstituted Zebrawood, Natural (Frameless)

-34-



Seabrook door, Prairie profile, S-edge shape, Manor Flat drawer, Cherry, Clove (Full Overlay)

-35-



Seabrook door, Prairie profile, S-edge shape, Manor Flat drawer, Cherry, Clove



Seabrook door, Prairie Profile, A-edge shape, Manor Flat drawer, Knotty Alder, Clove



Cherry, Vineyard library shelves



Nottingham and Brittany doors, A-edge shape, Brittany Styled drawer, Cherry, Rustic Chestnut (Full Overlay)

Accessories



Corner Turntable



Spice Rack



Maple Roll-Out Shelves



Tray Partition



Knife Block





Dish Drawer Organizer



Cutlery Tray/Spice Tray

-39--40-



Mantel Pull-Out Pantry



Basket Cabinet



Bi-Fold Flip Up Lift System




Up and Over Lift System



Double Roll-Out Waste



Appliance Garage Lift Up System



Adjustable Drawer Partitians



Integrated Appliance Panels



Scooped Drawer



Integrated Filing System

-41-

Bring your home f. f. to life.





Quality Products, Healthy Environment

The manufacturing of all Woodharbor products is certified by the Kitchen Cabinet Manufacturers Association for promoting green principles and renewal of natural resources.

For more information, contact your Authorized Woodharbor Custom Cabinetry Dealer



